

# REACTOR® 3

Smart Drum-to-Gun Spray Technology Expands Your Business and Improves Profitability





# THERE IS NOTHING LIKE A GRACO ELECTRIC PROPORTIONER

Experienced contractors know the difference. Graco professional electric proportioners are solid investments that perform reliably, year after year.

### TRUST YOUR BUSINESS AND REPUTATION TO GRACO

Graco is committed to providing the highest quality, backed by the industry's best warranty.

# **AMERICAN BUILT QUALITY SINCE 1926**

100% factory-tested and field-proven, manufactured, assembled and supported in the USA.

### **INDUSTRY-LEADING WARRANTY**

The industry's strongest warranty. You may never use Graco's warranty - but if you do, we will be there.

# **GRACO-ONLY SOLUTIONS THAT KEEP YOU SPRAYING**




# THE ONLY FULLY-CONNECTED DRUM TO GUN SYSTEM

- Maximize your benefits and protection with application intelligence
- Help provide professional results for first time sprayers
- Stay on ratio and improve yield with system intelligence



# MAXIMIZE PRODUCTIVITY WITH REMOTE CONTROL AND MONITORING

- Remotely control your machine with the Reactor Connect app
- Easy monitoring and troubleshooting with real-time fleet dashboards
- Streamline your business with job reports and data analytics





# QUICK CHANGEOVERS TO FINISH JOBS FASTER

- Quickly switch your pump between drums
- Easily move your pump in low ceiling height rigs
- Makes pump rebuilds fast and easy

# C.RE

# EXCLUSIVE ELECTRIC TRANSFER PUMP TECHNOLOGY

- Communicates with the Reactor for improved ratio assurance and yield
- Automatically shuts down when you run out of material
- Monitors inlet pressures and selfadjusts to optimize material feed
- Quiet operation

# **Xcelerator**

# STRONGER, FASTER TO HEAT, LIGHTER HEATED HOSE DESIGN

- Improved pressure balancing and yield with independent A and B temperature control
- Longer life and improved reliability with new robust hose construction
- Internally or externally heated options to meet all your needs



# FROM START TO FINISH, THE WORLD'S MOST ADVANCED SPRAY FOAM AND POLYUREA SYSTEM

The NEW fully-connected Graco Reactor 3 system is your partner in the field. With connectivity from drum to gun, you can precisely control heat, pressure and material flow for spray applications.



# THE ONLY FULLY-CONNECTED SYSTEM FROM DRUM TO GUN



# REACTOR 3 ELECTRIC PROPORTIONER

# **The ONLY Fully-Connected System From Drum to Gun**

Upgrade your rig with a powerful NEW Reactor 3 proportioner, built with advanced capabilities for spray foam and polyurea applications. Reactor 3 is designed to communicate with the entire system to simplify the operator's job, optimize spray parameters and maximize productivity.

# **NEW ISO LUBE PUMP**

- Active ISO Lube system with peristaltic pump
- Automatic timed circulation improves TSL Life
- Reduced maintenance (No check valves)
- New larger easy-to-change ISO lube bottle

# **NEW FLUID MANIFOLD**

 Redesigned with side-mounted fluid valves for easier turning and improved control

# **NEW INLET FILTERS**

- New easy-to-maintain design
- 2X larger filter area
- Separate temperature and pressure sensors for more accurate temperature readings



\* Picture shown represents an Elite model.

# REACTOR CONNECT

- Real-time dashboard and reports via cellular connectivity
- Improved cellular antenna
- · New GPS antenna
- · GPS location available in Reactor Connect

# NEW TOUCHSCREEN ADVANCED DISPLAY MODULE (ADM)

- · Large new touchscreen interface
- Intuitive operation and navigation
- All spray operations from one screen

### **NEW INDEPENDENT HOSE CONTROL**

- Control A and B materials to different temperatures for improved pressure balancing
- · Optimizes yield

# **NEW ADVANCED ELECTRIC DESIGN**


- Brushless motor for improved pressure/flow performance
- New temperature control boards for independent hose heat
- · Voltage jumpers for easy changing between voltages
- Robust UL listed electrical hose connectors are color coded and keyed for error proof assembly
- New Reactor 3 exclusive: connect with Tier 4 engines for ADM engine diagnostic

# **OVAL GEAR FLOW METERS** (under shroud)

- · Verifies fluid ratio
- Provides real-time ratio data: displayed on the ADM and Reactor Connect
- · Accurate for a wide range of fluid viscosities

### **REDUCED SIZE**

- Reduced footprint provides additional room in your rig
- Compact design protects the flow meters and hose connections from being damaged in your rig



# NEW ADVANCED SOFTWARE FEATURES

- Katalyst: Reactor Intelligence from drum-to-gun.
   System communication and control that improves performance, ratio and yield.
- Auto Pressure Balance: Reactor automatically adjusts temperatures to optimize fluid pressures and maximize yield
- Supply Pump Shutdown: Automatically shuts down when you run out of material. Prevents air from entering the system that can cause off-ratio issues. (Requires Core E1 pumps)
- Smart Supply: Automatically monitors and adjusts fluid inlet pressures to compensate for high viscosity (e.g., cold) materials to keep you spraying on ratio (Requires Elite Reactor paired with Core E1 pumps)
- Resistance Control Mode: Accurately monitors and controls hose temperatures without the hassles of fluid sensors and RTD cables
- Power Management: Select desired heater wattage for reduced power consumption
- Cellular Software Updates: Automatically stay up to date with the latest Reactor software (Requires Reactor Connect)
- Jog Countdown Timer: Input a cycle count value and have the machine run and shut off after that exact value to assist if precisely flushing the system
  - Some features and software are only available on Pro and/or Elite models.

# **WHICH SYSTEM IS RIGHT FOR YOU?**

# Easy to Upgrade. Add Elite Features Later as Your Business Grows.

Purchase the Reactor 3 system that makes sense for your business now and add features along the way. The Reactor 3 line allows you to start with a Standard or Pro and upgrade to Elite capabilities at any time.

# **CHOOSE THE REACTOR 3 MODEL THAT BEST FITS YOU**



Touch Screen ADM
Brushless Motor
Active ISO Lube Pump
Data Download (with USB)
Small Recirculation Valves
Simple Y-strainers

### Software:

- Independent A & B Hose Heat
- Resistance Control Mode



# All the features of Standard **PLUS**...

Larger Heater Options
Large Easy-Access Inlet Filters
Reactor Connect Cell Module
Large Recirculation Valves
Drum-Level Dipsticks

### Software:

- · Auto Pressure Balance
- · Power Management
- Automatic Cellular Software Updates





# All the features of Pro **PLUS**...

Katalyst Full System Control
Ratio Assurance
Inlet Temperature & Pressure Sensors
Generator Dashboard
Optimized for Core E1 Transfer Pumps

### Software:

- Smart Control
- Smart Supply

### WHAT'S INCLUDED IN EACH PACKAGE:

PACKAGE OPTIONS	STANDARD	PR0	ELITE
EXTERNALLY HEATED HOSE (EH) PACKAGES AVAILABLE	Yes	Yes	Yes
INTERNALLY HEATED HOSE (IH) PACKAGES AVAILABLE	Yes	Yes	Yes
WHIP HOSE LENGTH INCLUDED IN PACKAGES	10 ft Whip in EH packages, 20 ft Whip in IH packages	10 ft Whip in EH packages, 20 ft Whip in IH packages	20 ft Whip
ITEMS INCLUDED IN SINGLE HOSE PACKAGE	Reactor, Whip Hose, 1 -50 ft Hose	Reactor, Whip Hose, 1 -50 ft Hose	Reactor, Whip Hose, 1 -50 ft Hose, Eng. CAN Cable
ITEMS INCLUDED IN MULTI-HOSE PACKAGE	Reactor, Whip Hose, 2 -100 ft IH Hoses 4 - 50 ft EH Hoses	Reactor, Whip Hose, 2 -100 ft IH Hoses 4 - 50 ft EH Hoses	Reactor, Whip Hose, CAN Cable 2 -100 ft IH Hoses 4 - 50 ft EH Hoses

# **SELECT YOUR PERFORMANCE LEVEL**

# **Every Business Need is Different**

Reactor 3 has a performance point to meet every business need. Whether you are just starting your business and want a reliable machine at a reasonable price or are an established business looking to expand your capabilities and improve your productivity, we have a machine that will meet your needs.

# **CHOOSE AN OPTION THAT MEETS YOUR NEEDS**

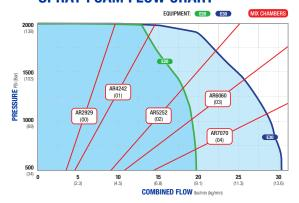
# **SPRAY FOAM OPTIONS**

PROPORTIONER	STAN	DARD PR		RO		ELITE		
MODEL	E-20	E-30	E-20		E-	30	E-20	E-30
MOTOR	1.8 HP Brushless	2.5 HP Brushless		HP hless	2.5 Brus	HP hless	1.8 HP Brushless	2.5 HP Brushless
MAX FLOW	2 GPM	3 GPM	2 0	iP <b>M</b>	3 G	iP <b>M</b>	2 GPM	3 GPM
MAX PRESSURE	2000 psi	2000 psi	200	0 psi	200	O psi	2000 psi	2000 psi
PRIMARY HEAT	7 kW Sngl. Block	10 kW Sngl. Block	7 kW Sngl. Block	10 kW Sngl. Block	10 kW Sngl. Block	15 kW Dual Block	10 kW Sngl. Block	15 kW Dual Block
MAX HOSE LENGTH	220 ft	320 ft	22	0 ft	32	0 ft	220 ft	320 ft

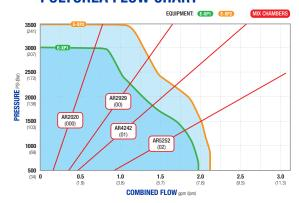
POLYUREA OPTIONS

PROPORTIONER	STAN	DARD	PRO PRO		ELITE	
MODEL	E-XP1	E-XP2	E-XP1	E-XP2	E-XP1	E-XP2
MOTOR	1.8 HP Brushless	2.5 HP Brushless	1.8 HP Brushless	2.5 HP Brushless	1.8 HP Brushless	2.5 HP Brushless
MAX FLOW	1.5 GPM	2 GPM	1.5 GPM	2 GPM	1.5 GPM	2 GPM
MAX PRESSURE	3000 psi	3500 psi	3000 psi	3500 psi	3000 psi	3500 psi
PRIMARY HEAT	10 kW Sngl. Block	15 kW Dual Block	10 kW Sngl. Block	15 kW Dual Block	10 kW Sngl. Block	15 kW Dual Block
MAX HOSE LENGTH	220 ft	320 ft	220 ft	320 ft	220 ft	320 ft

## **SPRAY FOAM FLOW CHART**



## **POLYUREA FLOW CHART**



# **NEW TOUCHSCREEN CONTROL**

# **Easier to Control and Access Information**

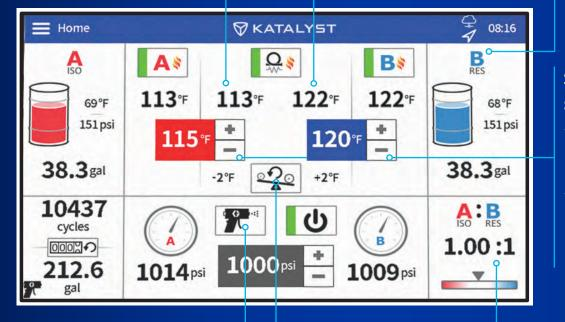
The new larger interface provides simple touchscreen operations and makes the Reactor easy to operate. All the necessary spray information and control is on one screen, making it intuitive and easy to understand. New setup menus offer more controls than ever for owners and managers to optimize the machine for their business needs.

# Independent Hose Temperaturess

 Hose temperatures will follow the A and B material set points to help optimize your spray pattern and maximize material yield

# **Inlet Material Intelligence**

 Quickly see temperature, pressure and volume of A and B material remaining \* Picture shown represents an Elite model.



# A and B Fluid Temperature Set Points

- Simplified operations with only two temperature set points
- With independently heated hoses, the A and B materials are heated to your exact A and B temperature setpoints

# **System Modes**

 Quickly change between Spray, Jog and Park modes with the touch of a button

### **Auto Pressure Balance**

 The Reactor will automatically adjust temperatures to optimize fluid pressures and maximize yield

### **Ratio Assurance**

 When equipped with flow meters, view real-time ratio performance



### **GRACO EXPERTS BY YOUR SIDE**

Experienced graco technicians can access your Reactor system and troubleshoot issues for you remotely

# REACTOR CONNECT

# **Remote Monitoring is Always Within Reach**

Reactor Connect is designed for both Sprayers and Owners/Managers alike. Use Reactor Connect to track ratios, receive alerts and view data directly from your smartphone. As a result, owners/managers can monitor rigs, access reports, troubleshoot issues from anywhere and get the crew back to work quickly.

# **Reactor**Connect



# REACTOR CONTROL SCREEN - Reactor Connect App

- Adjust temperature and pressure points
- View drum levels
- Turn heat zones on/off
- View and reset cycle counter/material usage
- Turn system on/off
- Turn pump on/off
- Toggle between Spray, Park and Jog modes
- View ratio

# MULTI-SYSTEM DASHBOARD - Reactor Connect App

- Current Reactor status
- Daily "power on" time
- Daily "spray" time
- · Daily material usage

# **ONLINE INTERFACE** - Reactor Connect Website

- · Create user accounts, company profiles and users
- Assign Reactors to your accounts
- · Advanced Reactor analytics
- Control access
- GPS location maps
- Automated summary reports
- Customized reporting



# ADD YOUR DISTRIBUTOR FOR FURTHER HELP

Reactor Analytics is a great tool for analyzing machine performance and quickly diagnosing possible issues. Add your Graco equipment distributor to your Reactor Connect company so they can offer assistance.

# **KATALYST CONTROL FOR REACTOR 3**

# **Helps Eliminate the Largest Causes of Off-Ratio Issues**

Katalyst, the new Reactor 3 software, provides the highest level system intelligence to optimize spray, eliminate ratio issues, improve yield, to help deliver quality results every time.





Reactor3

# HOW TO ACTIVATE KATALYST: Set-up is Simple

- Install Core E1 transfer pumps on your new Reactor 3 Elite proportioner
- Turn on the machine and acknowledge "Electric Transfer Pumps" when prompted.

  That's it...your Katalyst software is enabled

# **IMPROVE YOUR MATERIAL YIELD USING KATALYST**

Even a 5% yield improvement can mean big savings for your business. Calculate your own savings using the calculator below:

ANNUAL CAVINCE.	407 500
EST. YIELD IMPROVEMENT	5%
SETS PER YEAR	250
MATERIAL COST PER SET	\$3,000

ANNUAL SAVINGS:	\$37,500
(Cost/set) x (Sets/year) x (Yield Improvement)	,,,,,,

\* Individual yield improvement may vary.



<sup>\*</sup> Standard and Pro models can upgrade hardware to activate Katalyst System Intelligence.

# **CORE E1 ELECTRIC TRANSFER PUMPS**

# **Powerful, Quiet, Smart**

Get in the flow with Graco's revolutionary NEW Core electric transfer pumps; designed to optimize material supply and minimize downtime. Quieter and less expensive to operate than traditional pneumatic pumps, the new electric pumps can communicate with the Reactor 3 to give you a fully-connected system.

# C.RE

### **NEW SUPPLY PUMP SHUTDOWN**

Senses when a drum is empty and automatically shuts down the transfer pumps and Reactor 3 proportioner before damage occurs, including air entering the system and that can compromise ratio.

### **NEW SMART SUPPLY**

The software automatically monitors and adjusts Reactor 3 proportioner inlet pressures to optimize material feed and on-ratio performance. Maintains inlet pressure between 80 – 200 psi — boosting power to the transfer pump's electric motors when needed. Achieve Smart Supply when using Core E1 pumps with a Reactor 3 Elite model.



(PATENT PENDING)

With our exclusive ProConnect technology, you can quickly disconnect the motor from the pump lower and easily transfer the pump from drum to drum... even in low ceiling height rigs. Paying for taller rigs or having to tip the drum to remove the pump is no longer necessary.

**TIP**: Have an extra pump lower installed on your rig to make changing drums even faster and cleaner.







That's equivalent to reducing the sound in your rig from being as loud as a motorcycle to that of a car.

# **CONNECTIONS MADE EASY!**

Connecting your motor to the lower just got as easy as 1, 2, 3.



1. Loosen T-handle



2. Open Pump Clamp



3. Slide Electric Motor to Remove



# **NEW XCELERATOR HEATED HOSES**

# **Faster to Heat, Lighter Weight, Improved Flexibility**

Graco's new Xcelerator heated hoses provide more options and control than ever. All Xcelerator hoses are designed to provide full independent A and B temperature control. This provides more precise pressure balancing and improved material yield. New robust construction provides longer life and reduced maintenance.

### (PATENT PENDING)

### HOSE CONNECTIONS THAT ARE LIGHTWEIGHT AND ROBUST

Graco's new electrical connectors are designed with the user in mind

- 1 Pin and Socket Connectors
  - Male/Female connectors provide a strong, reliable electric connection
- Gasket and 0-Ring Seal
  - Provides moisture-proof electrical connection
- 3 Keyed Feature
  - Unique keys on A and B connectors prevent incorrect connections

# **Xcelerator**\*

### **DESIGNED FOR SPEED AND RELIABILITY**

- Fully-independent A and B temperature control
- · Internally heated and externally heated options
- Internally heated hoses available in both 50 ft and 100 ft lengths: Minimizes fluid and electrical connections
- Optimized for Resistance Control Mode: Reduces maintenance and issues with no cables or sensors required






# GRACO'S NEW INTERNAL HEATED HOSE HAS THE SMALLEST, LIGHTEST WEIGHT CONNECTIONS IN THE INDUSTRY

The robust, compact design allows the heating element to enter/exit the fluid stream at each hose joint without adding significant size or weight.

- 1 Heating Wire
  - Heating wire is located in hose ID for direct material contact and guick heating
- Wire Seal Nut/Ferrule/0-ring/Bushing
  - These components allow the heating wire to transition out of fluid and provide a proper seal
- 3 Crimp Connector

 Connects the heating wire to the multi-strand wire that allows the hose power to connect between hose joints





# Standard - Spray Foam Proportioners & Packages

# **REACTOR 3 E-20**

26R310	Reactor 3, E-20, Standard, 7kW Heat
ESR310	Package: 50 ft ext heated hose, 10 ft whip
EHR310	Package: 50 ft ext heated hose (qty 4), 10 ft whip
ISR310	Package: 50 ft int heated hose, 20 ft whip
IHR310	Package: 100 ft int heated hose (gty 2), 20 ft whi

# **REACTOR 3 E-30**

26R330	Reactor 3, E-30, Standard, 10kW Heat
ESR330	Package: 50 ft ext heated hose, 10 ft whip
EHR330	Package: 50 ft ext heated hose (qty 4), 10 ft whip
ISR330	Package: 50 ft int heated hose, 20 ft whip
IHR330	Package: 100 ft int heated hose (qty 2), 20 ft whip

# **Pro – Spray Foam Proportioners & Packages**



# **REACTOR 3 E-20**

ESR311	Package: 50 ft ext heated hose, 10 ft whip
EHR311	Package: 50 ft ext heated hose (qty 4), 10 ft whip
ISR311	Package: 50 ft int heated hose, 20 ft whip
IHR311	Package: 100 ft int heated hose (qty 2), 20 ft whip
26R313	Reactor 3, E-20, Pro, 10kW Heat
ESR313	Package: 50 ft ext heated hose, 10 ft whip
ESR313 EHR313	Package: 50 ft ext heated hose, 10 ft whip Package: 50 ft ext heated hose (qty 4), 10 ft whip
	, ,
EHR313	Package: 50 ft ext heated hose (qty 4), 10 ft whip

26R311 Reactor 3, E-20, Pro, 7kW Heat

# **REACTOR 3 E-30**

ESR331	Package: 50 ft ext heated hose, 10 ft whip
	, ,
EHR331	Package: 50 ft ext heated hose (qty 4), 10 ft whip
ISR331	Package: 50 ft int heated hose, 20 ft whip
IHR331	Package: 100 ft int heated hose (qty 2), 20 ft whip
26R333	Reactor 3, E-30, Pro, 15kW Heat
<b>26R333</b> ESR333	Package: 50 ft ext heated hose, 10 ft whip
ESR333	Package: 50 ft ext heated hose, 10 ft whip

26R331 Reactor 3, E-30, Pro, 10kW Heat

# **Elite – Spray Foam Proportioners & Packages**



ISR312 Shown

DEA		ID 9	E 9N
DEA	\	n a	E-20

20N312	neactor 3, E-20, Eitte, TUKW neat
ESR312	Package: 50 ft ext heated hose, 20 ft whip, engine cable
EHR312	Package: 50 ft ext heated hose (qty 4), 20 ft whip, engine cable
ISR312	Package: 50 ft int heated hose, 20 ft whip, engine cable
IHR312	Package: 100 ft int heated hose (qty 2), 20 ft whip, engine cable

# **REACTOR 3 E-30**

26R332	Reactor 3, E-30, Elite, 15kW Heat
ESR332	Package: 50 ft ext heated hose, 20 ft whip, engine cable
EHR332	Package: 50 ft ext heated hose (qty 4), 20 ft whip, engine cable
ISR332	Package: 50 ft int heated hose, 20 ft whip, engine cable
IHR332	Package: 100 ft int heated hose (qty 2), 20 ft whip, engine cable

# **Complete Elite Packages:**

OCDOLO Deceter O E OO Elite 101/W Heet

Complete packages include Reactor Elite proportioner, Internally Heated Hoses and Core E1 Pumps

### **REACTOR 3 E-20**

CSR312	Package: Reactor E-20 Elite, 50 ft int heated hose, 20 ft whip, engine cable, Core E1 pump kit
CHR312	Package: Reactor E-20 Elite, 100 ft int heated hose (qty 2), 20 ft whip, engine cable, Core E1 pump kit

### **REACTOR 3 E-30**

CSR332	Package: Reactor E-30 Elite, 50 ft int heated hose, 20 ft whip, engine cable, Core E1 pump kit
CHR332	Package: Reactor E-30 Elite, 100 ft int heated hose (qty 2), 20 ft whip, engine cable, Core E1 pump kit



# DON'T FORGET TO CHOOSE YOUR GUN SEPARATELY WHEN ORDERING YOUR REACTOR

Fusion PC Gun - A Perfect Rebuild in Seconds

For more information on additional gun options, see P&A brochure

# Standard - Polyurea Proportioners & Packages

# ESR320 Shown

# **REACTOR 3 E-XP1**

26R320	Reactor 3, E-XP1, Standard, 10kW Heat
ESR320	Package: 50 ft ext heated hose, 10 ft whip
EHR320	Package: 50 ft ext heated hose (qty 4), 10 ft whip
ISR320	Package: 50 ft int heated hose, 20 ft whip
IHR320	Package: 100 ft int heated hose (qty 2), 20 ft while

# **REACTOR 3 E-XP2**

26R340	Reactor 3, E-XP2, Standard, 15kW Heat
ESR340	Package: 50 ft ext heated hose, 10 ft whip
EHR340	Package: 50 ft ext heated hose (qty 4), 10 ft whip
ISR340	Package: 50 ft int heated hose, 20 ft whip
IHR340	Package: 100 ft int heated hose (qty 2), 20 ft whip

FSR321 Shown

# **Pro – Polyurea Proportioners & Packages**

# **REACTOR 3 E-XP1**

26R321	Reactor 3, E-XP1, Pro, 10kW Heat
ESR321	Package: 50 ft ext heated hose, 10 ft whip
EHR321	Package: 50 ft ext heated hose (qty 4), 10 ft whip
ISR321	Package: 50 ft int heated hose, 20 ft whip
IHR321	Package: 100 ft int heated hose (qty 2), 20 ft whip

# **REACTOR 3 E-XP2**

26R341	Reactor 3, E-XP2, Pro, 15kW Heat
ESR341	Package: 50 ft ext heated hose, 10 ft whip
EHR341	Package: 50 ft ext heated hose (qty 4), 10 ft whip
ISR341	Package: 50 ft int heated hose, 20 ft whip
IHR341	Package: 100 ft int heated hose (qty 2), 20 ft whip

# **Elite – Polyurea Proportioners & Packages**



ISR322 Shown

# 26D222 Popotor 2 E VD1 Elito 10kW Hoot

**REACTOR 3 E-XP1** 

26K32Z	Reactor 3, E-XP1, Elite, lukw Heat
ESR322	Package: 50 ft ext heated hose, 20 ft whip, engine cable
EHR322	Package: 50 ft ext heated hose (qty 4), 20 ft whip, engine cable
ISR322	Package: 50 ft int heated hose, 20 ft whip, engine cable
IHR322	Package: 100 ft int heated hose (qty 2), 20 ft whip, engine cable

# **REACTOR 3 E-XP2**

26R342	Reactor 3, E-XP2, Elite, 15kW Heat
ESR342	Package: 50 ft ext heated hose, 20 ft whip, engine cable
EHR342	Package: 50 ft ext heated hose (qty 4), 20 ft whip, engine cable
ISR342	Package: 50 ft int heated hose, 20 ft whip, engine cable
IHR342	Package: 100 ft int heated hose (qty 2), 20 ft whip, engine cable

# **Complete Elite Packages:**

Complete packages include Reactor Elite proportioner, Internally Heated Hoses and Core E1 Pumps

### **REACTOR 3 E-XP1**

CSR322	Package: Reactor E-XP1 Elite, 50 ft int heated hose, 20 ft whip, engine cable, Core E1 pump kit
CHR322	Package: Reactor E-XP1 Elite, 100 ft int heated hose (qty 2) 20 ft whip, engine cable, Core E1 pump kit

# **REACTOR 3 E-XP2**

0011012	20 ft whip, engine cable, Core E1 pump kit
CHR342	Package: Reactor E-XP2 Elite, 100 ft int heated hose (qty 2), 20 ft whip, engine cable, Core E1 pump kit

CSR342 Package: Reactor E-YP2 Flite 50 ft int heated hose

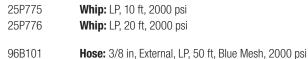
# FOR PART NUMBERS AND MORE DETAILS ON REACTOR 3 PROPORTIONERS:

Visit graco.com/reactor3 or ask your local authorized Graco distributor















# **HOSE - POLYUREA**

25P777	<b>Whip:</b> HP, 10 ft, 3500 psi
25P778	<b>Whip:</b> HP, 20 ft, 3500 psi
OCD111	Heart 2/0 in External LID EO ft Dlug Mach 2500 noi
96B111	Hose: 3/8 in, External, HP, 50 ft, Blue Mesh, 3500 psi
96B145	Hose: 3/8 in, External, HP, 50 ft, RTD, Blue Mesh, 3500 psi
25P534	Hose: 3/8 in, Internal, HP, 50 ft, Xtreme-Wrap, 3500 psi
25P535	Hose: 3/8 in, Internal, HP, 100 ft, Xtreme-Wrap, 3500 psi
25P537	Hose: 3/8 in. Internal, HP, 50 ft, RTD, Xtreme Wrap, 3500 psi

Hose: 3/8 in, Internal, HP, 100 ft, RTD, Xtreme Wrap, 3500 psi



# **HOSE ACCESSORIES**

25P538

18E175 <b>Dual FTS Kit</b> for Independedntly Heated Hoses
--

18E176 **Xcelerator** Xtreme Wrap 50 feet 18E177 **Xcelerator** Xtreme Wrap 100 feet



# ADD CORE E1 TRANSFER PUMPS TO ANY REACTOR 3

A Complete System Fully-Connected From Drum to Gun

For more information on transfer pump options, see P&A brochure



# **CORE E1 TRANSFER PUMPS**

26D004 **E1** Transfer Pump

E1 PKG: two pumps, Transfer Pump Controller, CAN cable 26D005

26D006 E1 PKG: two pumps, Transfer Pump Controller, CAN cable, fluid hoses

26D277 E1 PKG: two pumps, Transfer Pump Controller, CAN cable, fluid and air hoses



# **T4 TRANSFER PUMPS**

26D001 **T4 Pump** 

26D002 T4 PKG: two pumps, fluid hoses

26D003 T4 PKG: two pumps, fluid and air hoses

273295 T4/E1: Pump Lower, Carbon Steel, (Bung adapter not included)

25B395 Kit: Bung Adapter, 2 in, EZ Removal



# KITS TO UPGRADE STANDARD AND PRO MODELS

18E212	Kit: Reactor 3, Ratio Assurance
18E246	Kit: Strainer, Reactor 3, Pair, Pro
18E247	Kit: Strainer, Reactor 3, Pair, Elite
18E248	Kit: Sensors, Inlet, Temperature, Pressure
2551/18	Kit. Large Recirculation Valve Set



### REACTOR CONNECT KITS

8E242	Reactor Connect Kit: USA and Mexico, CAT-M, GPS
8E245	Reactor Connect Kit: Canada, CAT-1, GPS
8E244	Reactor Connect Kit: Var. Countries, CAT-M, GPS
8E243	Reactor Connect Kit: Var. Countries, 3G, GSM, GPS
8E211	Kit: R3.Remote Mount Bracket

# **ACCESSORY KITS**

1

18E154 Kit: Reactor 3, Air Manifold

20A677 Kit: Reactor 3, Engine CAN, Harness

20A676 Kit: Reactor 3, Light Tower

18D314PKG ADM: Touchscreen screen protectors, 10 pack

25T859 Kit: TSL, bottle, (1 qt) 24M174 Kit: Drum level dip sticks

# FOR PART NUMBERS AND MORE DETAILS **ON REACTOR 3 ACCESSORIES:**

Visit graco.com/reactor3acc or ask your local authorized Graco distributor





### **ABOUT GRACO**

### PROVEN QUALITY. LEADING TECHNOLOGY.

Founded in 1926, Graco is a world leader in fluid handling systems and components. Graco products move, measure, control, dispense and apply a wide range of fluids and viscous materials used in vehicle lubrication, commercial and industrial settings.

The company's success is based on its unwavering commitment to technical excellence, world-class manufacturing and unparalleled customer service. Working closely with qualified distributors, Graco offers systems, products and technology that set the quality standard in a wide range of fluid handling solutions. Graco provides equipment for spray finishing, protective coating, paint circulation, lubrication, and dispensing sealants and adhesives, along with power application equipment for the contractor industry. Graco's ongoing investment in fluid management and control will continue to provide innovative solutions to a diverse global market.

### **GRACO LOCATIONS**

# MAILING ADDRESS

P.O. Box 1441

Minneapolis, MN 55440-1441

Tel: +612-623-6000 Fax: +612-623-6777

# **AMERICAS**

### **MINNESOTA**

Worldwide Headquarters Graco Inc. 88-11th Avenue N.E. Minneapolis, MN 55413

# **EUROPE**

### **BELGIUM**

Belgium

European Headquarters Graco N.V. Industrieterrein-Oude Bunders Slakweidestraat 31 3630 Maasmechelen,

Tel: +32 89 770 700 Fax: +32 89 770 777

### **ASIA PACIFIC**

### AUSTRALIA

Graco Australia Pty Ltd. Suite 17, 2 Enterprise Drive Bundoora, Victoria 3083 Australia

Tel: +61 3 9468 8500 Fax: +61 3 9468 8599

# CHINA ( AP Headquarters )

Graco Fluid Equipment (Shanghai) Co., Ltd

Building 7, NO. 1 - 2, Wenshui Road 299

Hoad 299 Jing'an District, Shanghai

200436, P.R.China Tel: +86 512 6260 5711 Fax: +86 21 6495 0077

### INDIA

Graco India Pvt Ltd Plot No 295, Udyog Vihar Phase-IV Gurugram - 122015 (Haryana)

India

Phone: +91 124 661 0200 Fax: +91 124 661 0201

### *JAPAN* Graco K.K.

1-27-12 Hayabuchi Tsuzuki-ku

Yokohama City, Japan 2240025 Tel: +81 45 593 7300

Fax: +81 45 593 7301

### KOREA

Graco Korea Inc. 38, Samsung 1-ro 1-gil, Hwaseong-si, Gyeonggi-do. 18449

Republic of Korea Tel: +82 31 8015 0961 Fax: +82 31 613 9801

# SALES/ DISTRIBUTION/ SERVICE

Call today for product information or to request a demonstration. Or visit us at www.graco.com



EVERY GRACO PRODUCTS COMES WITH A+ CUSTOMER SERVICE.